

Welcome to Russo Business School and your new learning Journey!

Orientation


CRICOS 03441F



Welcome to Brisbane

Brisbane, Australia's 'New World City,' is Queensland's capital city and is fast becoming the destination of choice for international students.

- Population 2.5 million
- Thriving economy, continuing to grow
- Global hub in scientific innovation, mining, technology, higher education, tourism and hospitality
- Greater job opportunities with the ramping up for 2032 Olympics
- Great working opportunities for international students
- Terrific lifestyle 1 hour drive to Gold Coast or Sunshine Coast, sub-tropical climate, affordable housing, dynamic culture and social life



RBS Intent & DNA

RUSSO BUSINESS SCHOOL

To be a leader in applied higher education, developing graduates with the fundamental knowledge, commercial acumen and entrepreneurial mindset to achieve success in their industry of choice.





Commercial Acumen



Entrepreneurial Mindset







Accessible & In time



Lifelong Learning/Pathways

Our Leadership and Academic Credentials

Board of Directors




Amanda Stoker
(former senator of
Australia)



Sarina Russo
Founder &
Managing Director
of Sarina Russo
Group
(One of Australia's
wealthiest and influential
women)



Prof Paul
Greenfield AO
Executive Dean
(former Vice Chancellor of the University of Queensland)



Prof Chris
Cocklin
Board Member
(former Provost of James
Cook University)



Kevin Ayre
Board Member
(Extensive career in employment sector)



Our Management Team



Kathleen Newcombe Group CEO



Stephanie Hunter COO, RBS



Geoff Wessling
Dean of Studies



Jennifer Ah-Fock
Program Manager



Quentin Underhill

Manager,

Operations and

Standards



Key Specialist Staff



Juliana Neves Braga
Career Counsellor
Joblinx



Martine Lakey
Student Counsellor
Student Wellbeing Team



Contacting Us

Email:

info@rbs.qld.edu.au

Include:

- -Your full name
- -Student ID

-Your question or request



Check your email or SMS for a reply





CRICOS 03441F

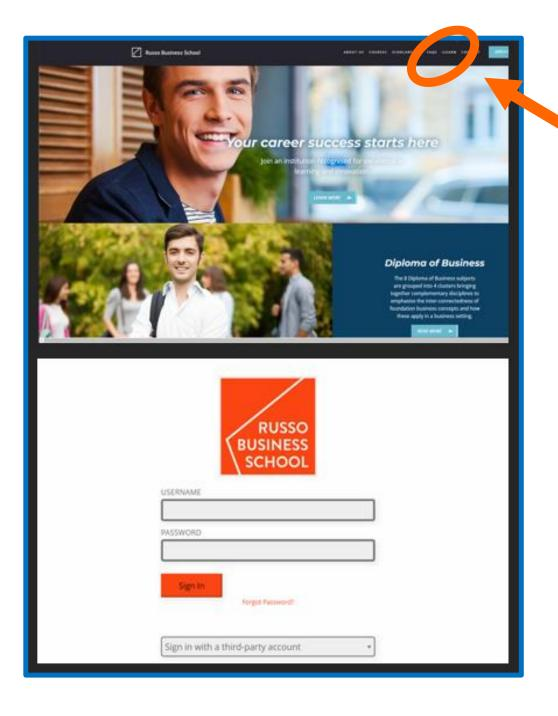
Your Registration Steps

To ensure you are set for your Academic Journey, we will support you through the following Registration Steps:

- 1. Getting to know the Campus and surrounds
- 2. Taking a photo for your Student ID card
- 3. Creating a Unique Student Identifier (USI)
- 4. Registering for public transport student concession
- 5. Scheduling an Academic Skills Workshop
- 6. Scheduling a Joblinx Workshop







Login to RBS LMS (iLearn)

To access RBS LMS, you need to go our website: https://www.rbs.qld.edu.au/

- -Click on the tab iLearn
- -Add your Username
- -Add your Password
- -Click Sign In

Campus Life







The Learning Centre



Joblinx



Library



Computer Access & Study Spaces



Student Lounge



Prayer Room



Counselling



Campus Life – Student Support

Student Services – Ground Floor

General support related to your studies

The Resources Centre - Level 2

- ID Cards, printing, academic support, textbook and laptop loans,
- A quiet study space

The Learning Centre – Level 2

- Meet with a Learning Advisor to support your studies
- Academic English Support

Joblinx - Level 2

 Individualised assistance to find paid employment

Meet with Program Coordinator and Lecturers

- Talk about challenges relating to classes
- Discuss your study goals/progress
- Discuss attendance







- Free Coffee and Hot Chocolate
- Selection of games

Multi-faith Prayer Room – Level 5

Meet with our Wellbeing Team

- Advice for health services and general problems/wellbeing
- studentcounsellor@jcub.edu.au
- Refer to our Student Support Policy and Health and Wellbeing Policy



Electronic Items



On Campus you have access to free WiFi.

- Username: SRInstitute

Password: Candidate1

You have access to computers throughout the building + computer labs on Levels 1, 4, 7 & 8.

In class consideration: Mobiles must be switched off while you are in class and in examinations





Russo Business School - Academic Calendar 2023

Six term model

23 January to 3 March SP1

20 March to 28 April 15 May to 23 June

10 July to 18 August

11 September to 20 October 6 November to 15 December

Trimester 1 - 13 February to 13 May JCU Brisbane Trimesters

Trimester 2 - 29 May to 26 August

Trimester 3 - 11 September to 9 December

16 Orientation for new students 17 SP 6 2021 results released

23 Classes Start - SP 1

26 Australia Day

	J	lanu		Academic Week				
М	-	W	T	Œ.	S	S		
				30	31	1	S	
2	3	4	5	6	7	8	S	1
9	10	11	12	13	14	15	S	2
16	17	18	19	20	21	22	S/O	3
23	24	25	26	27	28	29	С	4
30	31						С	5

	F	ebru	ary	202	3		Academic Week	
М	T	w	T	F	S	S		
		1	2	m	4	5	U	5
6	7	8	9	10	11	12	C	6
13	14	15	16	17	18	19	С	7
20	21	22	23	24	25	26	С	8
27	28						E	9

3 Census Date SP1 1 27 Assessment Week

6 Study Break

14 SP1 Results released

Classes Start - SP 2

Census Date SP 2

		Mar	Academic Week					
М	_	W	_	ш	S	S		
		1	2	3	4	5	Е	9
6	7	8	9	10	11	12	S	10
13	14	15	16	17	18	19	S	11
20	21	22	23	24	25	26	O	12
27	28	29	30	31			С	13

		Ap	ril 2	023			Academic Week		
М	T	w	Т	F	S	S			
					1	2	С	13	
3	4	5	6	7	8	9	С	14	
10	11	12	13	14	15	16	С	15	
17	18	19	20	21	22	23	C	16	
24	25	26	27	28	29	30	С	17	

7 Good Friday 10 Easter Monday 24 Assessment week 25 Anzac Day

1 Labour Day

1 Study Break

8 Orientation for new students

9 SP 2 Results released

15 Classes Start - SP 3

Census Date

		Ma	Academic Week					
М	Т	w	Т	F	S	S		
1	2	3	4	5	6	7	S	18
8	9	10	11	12	13	14	S/O	19
15	16	17	18	19	20	21	U	20
22	23	24	25	26	27	28	U	21
29	30	31					С	22

	June 2023							mic sk
М	Т	w	Т	F	S	5		
			1	2	3	4	С	22
5	6	7	8	9	10	11	С	23
12	13	14	15	16	17	18	U	24
19	20	21	22	23	24	25	Е	25
26	27	28	29	30			E	26

19 Assessment Week

26 Study Break

4	SP 3 Results released
10	Classes Start - SP 4
	Census Date

		Jul	Academic Week					
М	۲	8	H	ш	S	S		
					1	2	E	26
3	4	5	6	7	8	9	S	27
10	11	12	13	14	15	16	S	28
17	18	19	20	21	22	23	С	29
24	25	26	27	28	29	30	С	30
31							С	31

	August 2023							Academic Week	
М	T	W	T	E	S	5			
	1	2	3	4	5	6	C	31	
7	8	9	10	11	12	13	С	32	
14	15	16	17	18	19	20	С	33	
21	22	23	24	25	26	27	Е	34	
28	29	30	31				S	35	

16	Brisbane Show Day
14	Assessment Week
21	Study Break
29	SP 4 Results Released

4	Orlo	otati	on f	or r	NOW!	ctud	ante
		III La LI		UI	III W	stuu	CHILS

11	Classes	Start -	SP	
22	Census	Date -	SP	5

	Se	pte	Acade Wee					
М	۲	¥	Т	F	s	S		
				1	2	3	S	35
4	5	6	7	80	9	10	S/O	36
11	12	13	14	15	16	17	U	37
18	19	21	21	22	23	24	C	38
25	26	27	28	29	30		С	39

	(Octo	Acade Wee					
М	T	w	T	F	S	S		
						1	C	39
2	3	4	5	6	7	8	U	40
9	10	11	12	13	14	15	C	41
16	17	18	19	20	21	22	E	42
23	24	25	26	27	28	29	S	43
30	31						S	44

	Queens Birthday Holiday					
16	Assessment Week					
23	Study Break					
31	SP 5 Results Released					

6	Classes	start	SP	6
17	Census	Date	SP	6

	N	over	Acade					
М	T	w	T	Œ.	S	S		
		1	2	m	4	5	S/O	44
6	7	8	9	10	11	12	С	45
13	14	15	16	17	18	19	С	46
20	21	22	23	24	25	26	С	47
27	28	29	30				С	48

	D	ecer	Acade					
М	T	w	Т	F	S	S		
				1	2	3	C	48
4	5	6	7	8	9	10	С	49
11	12	13	14	15	16	17	E	50
18	19	21	21	22	23	24		51
25	26	27	28	29	30	31		52

11	Assessment Week
18	Study break commences
22	SP 6 results released
25	Christmas Day
26	Boxing Day

Legend

'S

Classes Start

Public Holiday

T

Tuition Fee Due Date

Exam Week

С

Class

S

Study Break

CD

Census Date

R

Results Release



Diploma of Business

Aim: Develop in students the fundamental knowledge, commercial acumen and entrepreneurial mindset to achieve success in their industry of choice and/or prepare students for their second year Bachelor studies.



Diploma of Business Cluster Model

Subject Code	Subject Name						
First Cluster - Professional Skills for Business							
RH1000	Academic & Business Skill Development						
RH1005	Contemporary Business Communication						
Second Cluster - Manag	Second Cluster - Managing and Marketing a Business						
RH1004	Management Fundamentals						
RH1008	Marketing Fundamentals						
Third Cluster - Data Ana	lytics & Decisions Making for Business						
RH1003	Economics						
RH1007	Data Analysis & Management						
Fourth Cluster - Finance and Legal Essentials for Business							
RH1002	Accounting						
RH1012	Business Law						



- Check iLearn for your class schedule
 & more details about your course
- You will be notified of your timetable and changes
- You may have a combination of face to face and online classes
- 5-week Intensive Study period + 1 week for assessment finalisation + 2week break prior to commencement of next cluster
- The course is delivered using a mix of synchronous and asynchronous activities.
- RBS Block Model 3 x 2.5 hour sessions per subject per week of face-to-face synchronous learning, Monday to Friday

 RBS students are expected to have 15hrs of face-to-face learning and at least 10hrs of self-learning





Visa Requirement

All international students must know their visa conditions.

Student visa conditions include:

- Acknowledge requirements of your principle course
- Maintain a course of study (with CoEs)
- Maintain satisfactory attendance
- Maintain satisfactory course progress
- Be aware of your work limits: Refer to Department of Home Affairs
- Provide your current address
- Maintain health cover (OSHC) for duration of your visa
- Please visit <u>immi.homeaffairs.gov.au</u>





Attendance

To get the most out of your course, you should attend every class.

- If you arrive late to class, you may be marked absent
- If you are absent due to illness for more than 2 days, see a doctor and email your medical certificate to info@rbs.qld.edu.au
- You are NOT marked present if you have a medical certificate. The certificate will be kept with your student records
- If you are seriously sick or injured, please contact us immediately. We can then discuss options available to you, for example, defer your studies as appropriate





Academic Progression

To get the most out of your course and maintain minimum academic standards, you must make a genuine attempt to progress academically in each study period.





Students are responsible for:

- Their own learning and making satisfactory academic progress
- Using assessment criteria when completing assessment tasks
- Taking note of assessment feedback to improve results
- ✓ Undertaking good study habits to achieve learning outcomes
- ✓ Attending classes to meet the attendance requirements.
- ✓ Submitting assessment by due dates
- ✓ Attending examinations
- ✓ Notifying staff and seeking help if extenuating circumstances arise.

Throughout each study period, the Academic Program Manager in conjunction with the Dean of Studies will monitor each student's academic performance.

Academic Support





If you need help with:

- Issues with classes
- Study goals / academic progress
- Time management work / life/ study balance
- Studying, research, assignment writing, referencing
- Other assessment-related topics
- Referral / advice for health and well-being

Please make an appointment with our Learning & Teaching Team on Level 2 or speak directly with your Lecturer.

Language Support and Development

If English is not your first language, you need to continue to develop your language skills throughout your course to prepare for work / university.



- Please use ENGLISH in class
- Review new words and concepts regularly
- Limit your use of translators ask more questions
- Try to work with students of different nationalities

Need extra support?

- -Ask your Lecturer
- -See the Counsellor



Code of Conduct



As members of an academic environment, students of Russo Business School are expected to:



- -Treat others with respect and courtesy;
- -Treat others equitably irrespective of gender, sexual orientation, race, disability, medical condition, cultural background, religion, marital status, age or political conviction;
- -Avoid any conduct that might reasonably be perceived as sexual, racial, or gender-based harassment or otherwise intimidating;
- -Attend classes, maintain consistent levels of study, and submit assessment tasks on time;
- Avoid all forms of academic misconduct;
- -Familiarise themselves with, and abide by, Russo Business School's policies and procedures;
- -Maintain high standards and a professional approach to their study program;
- -Commit to continually improve their English language proficiency and communication skills (relevant to students with English as a second language); and
- -Attend campus without being inebriated or under the influence of drugs.

Complaints and Appeals

RUSSO BUSINESS SCHOOL

Students have access to a fair and free complaints and

appeals process:

Attendance issues

Course assessment/grades

Any other academic or non-academic issues

Please refer to our website for the complaints process.

www.rbs.qld.edu.au



Academic Transcript and Testamurs





Academic Records (Official Academic Transcript and Testamur) are issued within 30 days of you completing your course.

ALL fees must be paid to receive your Academic Record.

You must have a Unique Student Identifier (USI) to receive your Academic Record.





CRICOS 03441F

Working in Australia

To address workforce shortages, student visa work hours have been temporarily relaxed.

Students will be able to work before their course of study commences. They will also be able to work more than 40 hours a fortnight in any sector of the economy.

These temporary measures remain in place until further notice. Students must ensure they are aware of any changes to visa conditions, including work rights.

Students must balance their study and work commitments to:

- Maintain course enrolment
- Ensure satisfactory course progress

Student visa holders who cancel their enrolment and stop attending classes, or fail to meet satisfactory course progress, may be in breach of their visa conditions.

See here for further information:

Relaxation of Work Hours for Student Visa Holders

Get started for work:

- Open an Australian Bank Account
- Apply for Tax File Number (TFN)





Skills for Work

RUSSO BUSINESS SCHOOL

Joblinx is your pathway to individualised and specialist assistance that will launch your professional career or assist you to find paid employment to support yourself during your studies

Register with Joblinx via our website

- Assistance with your resume
- Job interview skills
- Looking for work & working in Australia



Protecting YOU at Work





Australian Government



International students have the same rights in the workplace as Australian Citizens.

Fair Work Australia can help with:

- -Questions about your pay
- -Work hours
- -Workplace bullying & harassment

Fair Work Ombudsman:

https://www.fairwork.gov.au/





CRICOS 03441F

Your Health

Be COVIDSafe

- If you are unwell stay at home
- Refer to the **Queensland Health Website** for information (www.health.qld.go
- You must be fully vaccinated to attend Campus
- Refer to signage on Campus for the latest updates

General Health and Wellbeing

- Refer to your OSHC Provider for details around finding a doctor / GP
- Carry your medication and prescriptions in English
- First Aid is available on Campus— notify a staff member immediately if needed







Medical Services

In your home country, you may visit a hospital when you are sick. We don't do this in Australia. If you go to a hospital when you don't need to, you will likely spend many hours waiting for treatment.





https://www.qld.gov.au/health/services/emergency/keepemergency-for-emergencies

- Emergency immediate medical care required
- When to visit a GP respiratory clinic mild to moderate COVID-19 symptoms
- When to visit a GP (General Practitioner) cold
 & flu, sprains, rashes, earache, infection etc
- When to visit a pharmacy cold & flu, skin conditions, minor allergies, cuts etc



https://www.health.qld.gov.au/system-governance/contact-us/find-service

Find a Medical Service

- General practice
- Emergency department

- Hospital
- Pharmacy
- Find a different service



Safety at RBS

In the event of a critical incident, please undertake the following:

- Call Emergency Services on 000
- During Campus Hours contact your Lecturer or Student Services
- Refer to your Critical Incident Contact Card for more information
- -The campus is open Monday to Friday 7.30am 9.00pm
- -Swipe card access can be provided for weekends and public holidays
- -Stairs are located at the FRONT and REAR of the building
- -Toilets are located in the front stair wells
- -Disabled toilets are located on levels 1,3,4,5
- -Use the Emergency Evacuation signs to find your nearest exit
- -Follow staff directions during an evacuation



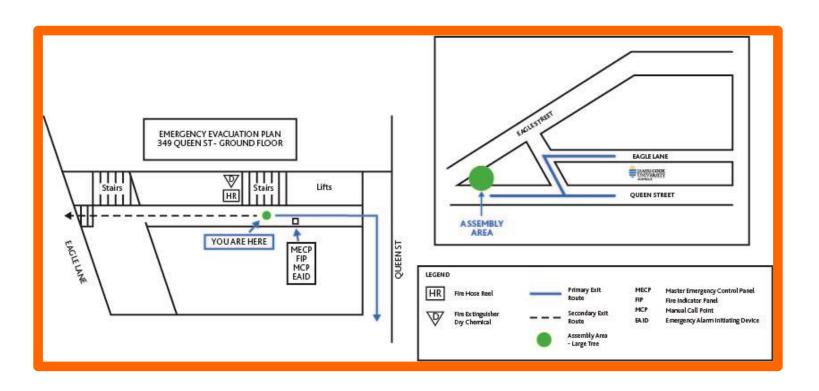
Evacuation Information

If you hear:

'Beep, Beep' - prepare to evacuate

'Woop, Woop' - evacuate to the nearest exit

Follow the instructions of the Floor Warden or Chief Fire Warden





Evacuation Plan

Know your exits and assembly area



Personal SafetyQueensland Police Service

RUSSO BUSINESS SCHOOL

https://www.police.qld.gov.au/safety-and-preventing-crime/personal-safety/adult-safety

- Core personal safety strategies
- Dealing with confrontation

<u>Situational safety strategies</u> - You are encouraged to consider and implement strategies that most suit your needs and your lifestyle. In all situations, if you feel your safety is being threatened, call Triple Zero (000):

- Safety in the home
- Safety out and about
- Safety on public transport
- Safety in the car
- Safety in the workplace
- · Safety in the social scene



Practical ways to protect yourself online:

- Update your devices
- Set up and perform regular backups
- Turn on multi-factor authentication
- Set secure passphrases
- Recognise and report scams
- Watch out for threats

https://www.cyber.gov.au/learn



Beach and Sun Safety

SURF LIFE SAVING QUEENSLAND



- Swim between the flags
- Be sun safe
- Don't drink and swim

- Check the condition reports
- Be stinger aware
- Swim with friends







Queensland Fire and Emergency Services

Storm Safety

https://www.qfes.qld.gov.au/prepare/storm

- Be prepared
- Tune in to warnings
- Unplug electrical items
- Never drive, ride, swim or walk in floodwater
- Avoid fallen powerlines call 000 to report the danger





Emergency Services





Memorise your address and mobile phone number
Use Google Maps to find out your location
Only call 000 in an emergency!



The Law and Legal Assistance

Please be aware that laws in Australia may be different from your own country. Breaking the law in Australia may put your visa at risk.

Make sure you have a **VALID** licence to drive in Australia. Check Queensland Department of Transport: https://www.tmr.qld.gov.au/Licensing/Getting-a-licence

- **-Observe** the road rules, specifically mobile phone use, speed and drink driving; penalties are strict, especially during holidays
- -Be aware of alcohol and drug laws
- -Be aware of laws for minors (under 18) eg. gambling, drinking

https://www.police.qld.gov.au/drugs-and-alcohol

https://raisingchildren.net.au/teens/behaviour/behaviour-questionsissues/legal-age-teenagers-and-the-law





If you require legal assistance, you can contact your country's **consulate**:

https://protocol.dfat.gov.au/Public/ConsulatesInAustralia/4

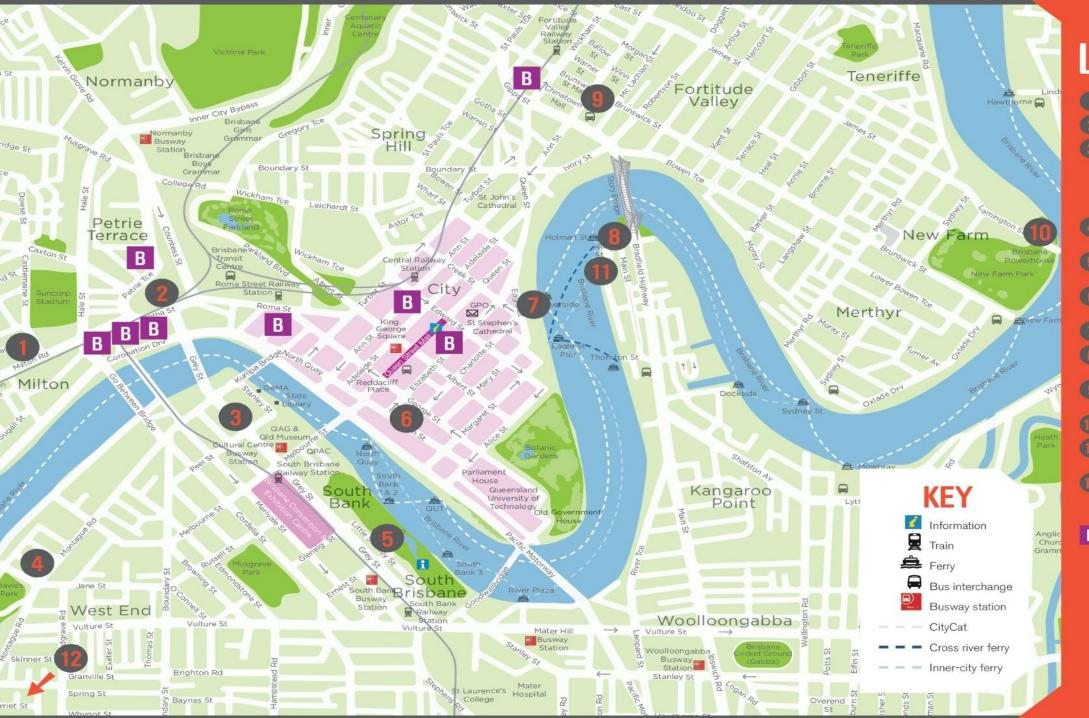
Or contact **Legal Aid Queensland**:

https://www.legalaid.qld.gov.au/Home

Ph: **1300 651 188**

Welcome to Brisbane





Legend

- **M** XXXX Brewery Tours
- The Barracks
- 3 South Bank Cultural Centre - Gallery of Modern Art, Qld Museum, Qld Art Gallery, Qld Performing Arts Centre
- Davies Park Markets, Saturdays
- Streets Beach & Lagoon
- Treasury Casino & Farmers Markets
- Eagle Street Pier
- Story Bridge Adventure Climb
- China Town & Brunswick Street Malls
- Brisbane Powerhouse
- Riverlife Adventure Centre
- Lone Pine Koala Sanctuary, Fig Tree Pocket
- B Accommodation

Brisbane Transport

go card is Translink's electronic ticket to fast, easy and convenient travel in South East Queensland.

Use **go** card on all Translink bus, train (including Airtrain), ferry and tram services in greater Brisbane, Ipswich, Sunshine Coast and Gold Coast regions.

Always carry your student ID with your **go card** – you can be fined if you can't produce your student ID.

The best part about go card is it's:

- -cheaper than a paper ticket
- -convenient to manage
- -easy to top-up and use
- -available for adults, children, concessions, seniors





Brisbane Transport

NightLink stay connected every weekend. Designated driver

Other transport options include:

- -Nightlink: Weekend late night services
- -Cycles & scooters for hire

FREE services:

- -City Hopper (ferry)
- -City Loop, Spring Hill Loop (bus)



Smoking

Smoking laws are strict throughout Australia and new laws have recently been introduced in Queensland

Look for ashtrays or designated smoking areas

If you smoke in a smoke-free area, you might get a \$275 (or more) on-the-spot fine

You cannot smoke within 5 metres of a bus stop, on a train platform or ferry stop or the entrance to a building or eatery

No smoking in the Queen Street Mall



https://www.health.qld.gov.au/public-health/topics/atod/tobacco-laws


Accommodation

Options for students:

- Home stay with an Australian family (AHN)
- Specialist Student Accommodation
 (Student One, Uniresort, Urbanest, Unilodge, Atira, Scape, Iglu)
- Privately rented accommodation

There are laws for renting in Queensland to protect you – always rent legally!

See RTA website for more information https://www.rta.qld.gov.au/











Russo Business School wishes you well with your studies ©

Thank you Q & A